

# Technical Data Sheet

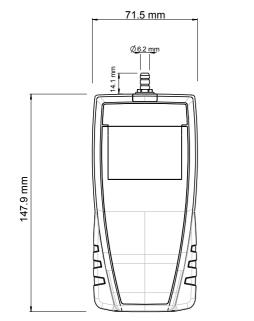
Pressure / Temperature / Humidity / Air Velocity / Airflow / Sound level

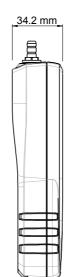
# Atmospheric pressure MP 55

### KEY POINTS

- Easy to use
- HOLD function
- Built-in probe

# FEATURES OF THE HOUSING





Material : ABS

Protection : IP54

**Display :** 1 line LCD 1 x 5 digits Size : 50 x 20 mm

Height of digits : Values : 9.2 mm Units : 4.7 mm

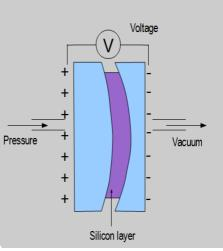
Weight: 200 g (with batteries)



# OPERATING PRINCIPLES

#### **Piezoresistive sensor**

The pressure deforms the silicon layer. This layer deformation generates a voltage at its terminates. This voltage is proportional to the pressure which is applied.



# TECHNICAL FEATURES

Parameter	MP55
Measuring units	mbar, mmHg, hPa
Measuring range	From 700 to 1100 mbar
Accuracy*	±2 mbar
Resolution	0.1 mbar / 0.1 mmHg / 0.1 hPa
Response time	T63 < 10 s
Connector	Barbed connectors, Ø6.2 mm made of nickelled brass
Operating temperature	From 0 to +50 °C
Storage temperature	From -20 to +80 °C
Measuring element	Piezoresistive sensor
Power supply	4 batteries AAA LR03 1.5 V
Battery life	180 hours
Conformity	Directives CEM 2004/108/CE and NF EN 61010-1

#### SUPPLIED WITH

Instruments s are supplied with an adjustment certificate, a soft case and 2 x 1 m of silicone tube.

#### ACCESSORIES

- Adjustment certificate
- Soft case
- Magnetic protective housing

#### MAINTENANCE

We carry out calibration, adjustment and maintenance of your instruments to guarantee a constant level of quality of your measurements. As part of Quality Assurance Standards, we recommend you to carry out a yearly checking.

#### **GUARANTEE**

Instruments have 1-year guarantee for any manufacturing defect (return to our After-Sales Service required for appraisal).

# USE OF THE INSTRUMENT

#### Take a measurement

- Switch on the instrument by pressing on « On/Off/Hold ». The instrument displays its name « MP55 », then an autozero is carried out. At the end of the autozero, the measured value displays.
- Press briefly and successively on « **Select** » to change the unit. Available units for MP55 are: mbar, mmHg et hPa.

#### Make a manual autozero

During measurement:

- Remove pressure tubes.
- Pressing longer on « **Select** ». Instrument make an autozero then returns to the measurement display.

#### Hold the measurement

During measurement:

- · Press briefly on « On/Off/Hold » to hold measurement.
- « Hold » appears on the screen and the measurement is fixed.
- Press again briefly on « On/Off/Hold » to exit the Hold function.

#### How to change batteries

- Remove the front part at the back of the instrument.
- Replace used batteries by new batteries AAA LR03 1.5 V.
- Replace the front.

Auto shut-off : the instrument switches off if not used during 20 minutes.

Once returned to KIMO, required waste collection will be assured in the respect of the environment in accordance to 2002/96/CE guidelines relating to WEEE.

www.kimo.fr



EXPORT DEPARTMENT Tel : + 33. 1. 60. 06. 69. 25 - Fax : + 33. 1. 60. 06. 69. 29 e-mail : export@kimo.fr







Distributed by :